## **Coherence Preservation of a Single Neutral Atom Qubit Transferred between Magic-Intensity Optical Traps**

Jiaheng Yang,<sup>1,2</sup> Xiaodong He,<sup>1,3,\*</sup> Ruijun Guo,<sup>1,2</sup> Peng Xu,<sup>1,3</sup> Kunpeng Wang,<sup>1,2</sup> Cheng Sheng,<sup>1</sup> Min Liu,<sup>1,3</sup> Jin Wang,<sup>1,3</sup> Andrei Derevianko,<sup>4,3</sup> and Mingsheng Zhan<sup>1,3,†</sup>

<sup>1</sup>State Key Laboratory of Magnetic Resonance and Atomic and Molecular Physics, Wuhan Institute of Physics and Mathematics,

Chinese Academy of Sciences - Wuhan National Laboratory for Optoelectronics, Wuhan 430071, China

<sup>2</sup>School of Physics, University of Chinese Academy of Sciences, Beijing 100049, China

<sup>3</sup>Center for Cold Atom Physics, Chinese Academy of Sciences, Wuhan 430071, China

<sup>4</sup>Department of Physics, University of Nevada, Reno, Nevada 89557, USA

(Received 17 June 2016; published 14 September 2016)

We demonstrate that the coherence of a single mobile atomic qubit can be well preserved during a transfer process among different optical dipole traps (ODTs). This is a prerequisite step in realizing a largescale neutral atom quantum information processing platform. A qubit encoded in the hyperfine manifold of an <sup>87</sup>Rb atom is dynamically extracted from the static quantum register by an auxiliary moving ODT and reinserted into the static ODT. Previous experiments were limited by decoherences induced by the differential light shifts of qubit states. Here, we apply a magic-intensity trapping technique which mitigates the detrimental effects of light shifts and substantially enhances the coherence time to  $225 \pm 21$  ms. The experimentally demonstrated magic trapping technique relies on the previously neglected hyperpolarizability contribution to the light shifts, which makes the light shift dependence on the trapping laser intensity parabolic. Because of the parabolic dependence, at a certain "magic" intensity, the first order sensitivity to trapping light-intensity variations over ODT volume is eliminated. We experimentally demonstrate the utility of this approach and measure hyperpolarizability for the first time. Our results pave the way for constructing scalable quantum-computing architectures with single atoms trapped in an array of magic ODTs.

DOI: 10.1103/PhysRevLett.117.123201

A quantum computer [1] or a simulator is a scalable physical system with coherently controllable and well characterized qubits. As an important candidate for quantum information processing and quantum simulation, a microscopic array of single atoms confined in optical dipole traps (ODTs) has attracted a great deal of interest in recent years [2,3]. In such architectures [4], each ODTstored atom acts as a qubit, and an array of single atoms in static ODTs forms a quantum register. An important requirement is the ability to controllably transport a remote qubit, acting as a mobile qubit, into the interaction range with other register atoms for performing two-qubit gates. This transfer must be carried out without influencing other qubits of the large-scale quantum register. Recently, we experimentally demonstrated such a transfer scheme [5], in which the single mobile qubit was dynamically extracted from a ring optical lattice site by an auxiliary moving ODT and reinserted into the original site. We, however, found that during the transfer process, the qubits severely lose coherence. Although an alternative transfer scheme between two ODTs has been also demonstrated [6] and the coherence of the mobile qubit was found not to be affected during the transfer, this scheme is not suitable for scalable quantum systems because the register static ODTs are switched off during the transfer. If the register keeps holding qubits as required for a scalable system, the static ODTs should remain always on. Then, the mobile qubit unavoidably experiences large variations of the trapping potential in the merging process between moving and static ODTs, leading to the coherence losses.

Typically, an atomic qubit is encoded into a superposition of two hyperfine Zeeman levels of the ground states of an alkali-metal atom. Generically different hyperfine states experience mismatched light shifts induced by the trapping laser field, leading to the so-called differential light shift (DLS). The DLS depends on the laser intensity at the qubit position, and due to the spatial distribution of laser field intensity in a trap, the qubit suffers from a strong inhomogeneous dephasing effect. Thereby, the coherence time is limited to scales of several ms in red-detuned ODTs [7–10] or several tens of ms in blue-detuned ODTs [11,12]. To reduce the DLS-induced dephasing, one could add a weak near-resonant compensating laser beam, but at the expense of a substantially increased scattering rate [13,14], or employ the dynamical decoupling methods, such as the spin echo or the Carr-Purcell-Meiboom-Gill sequence [7,10]. The dynamical decoupling methods are found to be efficient for qubits in static ODTs but inefficient for mobile qubits. Indeed, the heating of atoms and pointing instabilities of the trap laser beams during the transfer cannot be efficiently suppressed by the dynamical decoupling methods, causing the mobile qubits to lose coherence.

Similar to optical lattice clocks [15], a complete control approach over DLS is to construct a "magic" trap, where the two-qubit states experience identical trapping potentials and the relative phase accumulation is nearly independent of the atomic center-of-mass motion and trapping field fluctuations. To this end, exploiting the vector light shift, which acts like an effective Zeeman field  $B_{\rm eff}$ , to zero out the DLS of  $m_F \neq 0$  hyperfine states has been proposed [16,17] and demonstrated in <sup>7</sup>Li [18]. Similarly exploiting the vector light shift for canceling the DLS of  $m_F = 0$ hyperfine states in <sup>87</sup>Rb atoms has also been demonstrated [19,20]. While at the cost of increased sensitivity to the magnetic noise due to the requirement of a several Gauss magnetic bias field, this technique has been proven to be efficient in enhancing the lifetime of spin-wave qubits in an <sup>87</sup>Rb ensemble [21,22]. Furthermore, to reduce the sensitivity to fluctuations of both laser and magnetic fields, doubly magic trapping for the  $m_F \neq 0$  state was proposed [23] and experimentally demonstrated in <sup>87</sup>Rb atoms confined in optical lattice [24]. To date, the magic trapping techniques have been proved to be efficient in suppressing the inhomogeneous DLS of atoms in static ODTs. The open question is whether these techniques can also be used to mitigate coherence loss in manipulating the mobile qubits. This question is explicitly answered in this Letter.

We begin by studying the DLS of single <sup>87</sup>Rb qubits (here,  $|0\rangle \equiv |F = 1, m_F = 0\rangle$  and  $|1\rangle \equiv |F = 2, m_F = 0\rangle$ ) confined in a circularly polarized ODT. We observe and measure previously neglected ground state hyperpolarizability, which makes the DLS dependence on laser intensity parabolic. Because of the parabolic dependence, at a certain magic intensity, the first order sensitivity to trapping light-intensity variations is eliminated [25]. We further demonstrate that the measured coherence time of the mobile qubits is the same as for the static qubits; i.e., the transfer process does not induce extra coherence loss.

The experimental details on trapping single <sup>87</sup>Rb atoms and individual qubit manipulations have been described elsewhere [5,10]. Here, a modified optical layout is illustrated in Fig. 1. The waist of the trap-two laser is 1.25  $\mu$ m. We load a single <sup>87</sup>Rb atom from a magnetooptical trap via a collisional blockade mechanism [26]. It is worth noting that in previous experiments on manipulating degenerate ensembles in optical lattice [19], the trap depth  $U_a \approx 3.5 \ \mu \text{K}$  and thereby  $B_{\text{eff}} = 12 \text{ mG}$  can be neglected to the bias B field. But here, we confine single atoms with a temperature of several tens of  $\mu K$  in an ODT with a much larger trap depth up to 0.6 mK. Now,  $B_{\rm eff} \approx 1.120 \, {\rm G}$ becomes comparable to the externally applied B field. The corresponding vector light shift is so strong that the usually neglected ground state hyperpolarizability becomes important and must be taken into account. Recent theoretical analysis by Carr and Saffman [25] revealed the

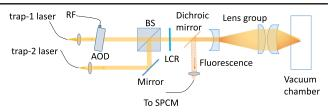


FIG. 1. Schematic of the optical layout. A movable 830 nm light beam (labeled as the trap-one laser) is deflected in two orthogonal directions by an AOD which is driven by a radio-frequency (rf) signal. The trap-one laser is combined with another 830 nm light beam (trap-two laser) by a beam splitter (BS). Their polarizations are purified by a Glan-Thompson polarizer first, then actively controlled by a liquid crystal retarder (LCR). Both laser beams are finally focused by a microscopic objective to provide a 3D confinement. The same objective also collects fluorescence from the trapped atoms. The fluorescence is then detected by a single photon counting module (SPCM).

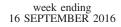
importance of hyperpolarizability in reaching magic conditions in trapping of Cs atoms.

The DLS of the Zeeman-insensitive clock transition experienced by the  $^{87}$ Rb atoms in an external magnetic field *B* is expressed as

$$\delta\nu(B, U_a) = \beta_1 U_a + \beta_2 B U_a + \beta_4 U_a^2, \tag{1}$$

where  $\delta\nu$  is the total DLS seen by the atoms,  $U_a$  (in units of Hz) is the local trap depth,  $\beta_1$  is the coefficient of the third order hyperfine-interaction-mediated polarizability,  $\beta_2$  is the coefficient of the third order cross term, and  $\beta_4$  is the coefficient of the ground state hyperpolarizability.

 $\beta_2$  and  $\beta_4$  depend on the degree of the circular polarization. For the sake of simplicity, we use fully circular  $\sigma^+$ light. Varying the trap depths and B fields, we can deduce the values of  $\beta_2$  and  $\beta_4$  in Eq. (1) from our DLS measurements. In case of a linearly polarized light field, the  $\beta_2$  and  $\beta_4$  terms vanish and the DLS is linearly dependent on the trap depth. Thereby, we calibrate the trap depth by comparing the measured DLS in the linearly polarized trap with the calculated value of  $\beta_1 \approx 3.67 \times 10^{-4}$ from the atomic structure data [27,28]. Then, we measure the DLS curves in the circularly polarized trap-two laser for several values of magnetic fields. As shown in Fig. 2, all of the measured curves exhibit nonlinear (parabolic) dependence of the DLS on the trap depths, unlike the linear dependence in previous measurements [19]. Given our calculated value of  $\beta_1 \approx 3.47 \times 10^{-4}$  for circular polarization, all the curves are fitted to Eq. (1), yielding the values of  $\beta_2$  and  $\beta_4$ . Averaging over all of the fitted results, the  $\beta_2$  and  $\beta_4$  are found to be  $-0.99(3) \times 10^{-4} \text{ G}^{-1}$  and  $4.6(2) \times 10^{-12} \text{ Hz}^{-1}$ , respectively. The theoretical results [29]  $\beta_2 = -1.03 \times 10^{-4} \text{ G}^{-1}$  and  $\beta_4 = 4.64 \times 10^{-12} \text{ Hz}^{-1}$ are in a good agreement with the experimental values. Further, from Eq. (1), the minimum trap depths are given by  $U_M = -(\beta_1 + \beta_2 B)(2\beta_4)^{-1}$ ; i.e., they scale linearly with



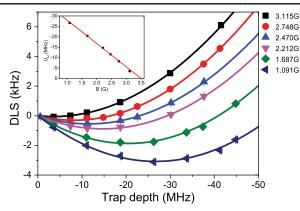


FIG. 2. DLS in the presence of hyperpolarizability. The DLS of a qubit in the circularly polarized trap-two laser is measured as a function of trap depths at various magnetic field strengths. The solid curves are fits to Eq. (1). The inset plots the minima  $U_M$  in the DLS curves as a function of magnetic field *B*. The light intensity of each minimum is chosen as the magic intensity at that *B*-field value.

the *B* field. Further, from Eq. (1), the minimum trap depths are given by  $U_M = -(\beta_1 + \beta_2 B)(2\beta_4)^{-1}$ ; i.e., they scale linearly with the *B* field. The inset of Fig. 2 shows the linear dependence of the measured DLS minima on the external *B* field. When  $B \rightarrow -\beta_1/\beta_2 \approx 3.51$  G,  $U_M$  approaches 0 and the trap is too weak to trap atoms. In contrast, smaller *B* fields require deeper trapping depths. It means that the atoms scatter more spontaneous Raman photons from the trapping laser, leading to faster spin relaxation rate. So, the working *B* field is set to 3.115 G to make a reliable trapping and low spin relaxation rate.

Next, we measure the dependence of qubit coherence times on the ratios of trap depth to the measured magic trap depth, which is the fitted minimum (with 10% uncertainty) in the DLS curves for 3.115 G in the trap-two laser. The coherence time is measured by recording the decay of the visibility of Ramsey signal, as shown in the inset of Fig. 3. By varying the trap depths, we find the longest coherence time at around  $U_M$ , which is consistent with the magic operating condition  $\partial \delta \nu (B_0, U_a) / \partial U_a = 0$ . At  $U_a = U_M$ ,  $\tau = 225 \pm 21$  ms.

We remind the reader that the decay time  $\tau$  of the Ramsey signal can be decomposed into two main parts:  $1/\tau = 1/T_1 + 1/T_2$ , where  $T_1$  is the longitudinal relaxation time and  $T_2$  is the transverse decay time. In our experiment, the measured  $T_1$  is over 4 s, and  $1/T_1$  can be neglected. In addition,  $T_2$  can be decomposed as  $1/T_2 = 1/T'_2 + 1/T'_2$ , where  $T'_2$  is the homogeneous dephasing time and  $T'_2$  is the inhomogeneous reversible dephasing time [7,10].

Given the measured  $U_a$  and temperature  $T_a$ , we can obtain the values of  $T_2^*$ , which is the 1/e decay time of the amplitude of Ramsey fringes [29]. At the magic light intensity  $(U_a/U_M = 1)$  and a temperature of 17  $\mu$ K, we obtain  $T_2^* \approx 1.5$  s. For different  $U_a/U_M$ , we thus have

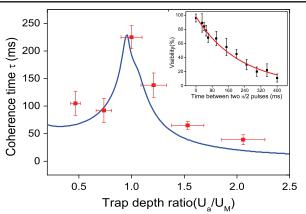


FIG. 3. Coherence time  $\tau$  and its dependence on normalized ratios  $U_a/U_M$ . At  $U_a = U_M$ ,  $\tau = 225 \pm 21$  ms. The error bars of ratios are from the measured error of  $U_M$  (10%). A coherence time is extracted from a decay time of the envelope of Ramsey visibility, as shown in the inset, which is the measured visibility of Ramsey signals as a function of the duration between two  $\pi/2$ pulses at  $U_M$ . All the accompanying error bars of coherence times and visibility are fitting errors. The theoretical curve is obtained by combining the calculated  $T_2^*$  with Eq. (2), an estimated  $T_2' \approx 300$  ms and the measured value of  $T_1 \approx 4$  s.

different  $T_2^*$ . Together with an estimated  $T_2' \approx 300$  ms [5] and an independently measured value of  $T_1 \approx 4$  s, the coherence time  $\tau$  is deduced for each ratio of trap depths and is plotted as a curve in Fig. 3.

Notice that the predictions of the described model deviate from the measurements when the trap depth is away from the magic point. This is likely caused by the neglected anharmonicity of the motion of the atoms in the Gaussian ODT at high temperatures. In this experiment, the decay time of the Ramsey signal is dominated by the magnetic noise. We monitor the drift of the magnetic field as time by monitoring the change of the resonance frequency of a single atom in the magic dipole trap. The typical result is 0.6 mG per 2 h. It is worth noting that the homogeneous dephasing times due to relative intensity fluctuations (0.15%) and heating rate (2  $\mu$ K/s) are estimated to be 300 and 34 s, respectively [5,7]; thereby, both of them can be neglected for magic trapping. Meanwhile, because the working magnetic bias field is relatively large (3.115 G), compared to our previous work [5], the sensitivity to the *B*-field noise is enhanced; this is presently the dominant source of decoherence.

Finally, we study the coherence loss of a mobile qubit during a transfer process. The key issue is to see whether the described magic trapping technique can mitigate the coherence loss of the mobile qubit. The experimental time sequence is illustrated in Fig. 4. The trap-one (mobile ODT) and trap-two (static ODT) lasers serve as the "moving head" and the "register," respectively. The traptwo laser is operated at the magic-intensity condition, i.e., trap depth of 0.17(2) mK and magnetic field of 3.115 G.

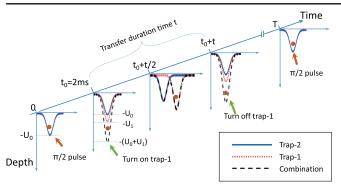


FIG. 4. Schematic illustration of the transfer process of a mobile qubit. An atom in a superposition state (the qubit) is initially confined in the static ODT (trap-two laser). It is then overlapped with the mobile ODT (trap-one laser). The qubit is extracted out by the mobile ODT and becomes a mobile qubit. The mobile qubit travels for a time interval t, and then it is returned to the static ODT.

In this trap, the measured temperature is about 8  $\mu$ K, translating into  $T_2^* \approx 6.6$  s. Once the atom in the  $|1\rangle$  state is confined in the trap-two laser, a  $\pi/2$  pulse is applied. At 1.9 ms, the trap-one laser is overlapped with the trap-two laser, switched on, and ramped up to 0.2 mK within 0.1 ms. Then, the trap-one laser is moved away a distance of 5  $\mu$ m (4 times as much as the trap beam waist radius) from the trap-two laser by linearly sweeping the acoustic-optic deflector (AOD) driving frequency. Since the moving trap-one laser is deeper than the trap-two laser, the atom follows the trap-one laser [5] and is extracted out by the mobile ODT. The extracted atom becomes a mobile qubit. The mobile qubit travels for a duration time t. Then, it is sent back to the static ODT, and the trap-one laser is ramped down within 0.1 ms. The qubit returns to the original register site again. The atom is detected in the trap-one laser with an efficiency of > 98%; no measurable particle loss has been detected after the transfer process. To measure the coherence loss, the second  $\pi/2$  pulse is applied at time T to complete the Ramsey interferometry sequence.

The measured Ramsey signal as a function of time T is shown in Fig. 5, together with the Ramsey signal for static qubits. The fitted decay time of the Ramsey signal of single mobile qubits is the same as for the static qubits. At the beginning and the end of the transfer, the atoms are confined in an overlap of the two traps. The total trap depth is up to 0.37 mK and is far away from the magic operation condition. The dephasing time of the qubits trapped in this overlap trap is measured to be about 25 ms. But, the actual trap overlap duration (< 0.2 ms) is too short to cause significant dephasing. Besides, for the measured temperature of 14  $\mu$ K, the estimated dephasing time in the moving head trap is long  $T_2^* \approx 0.3$  s. The entire transport takes only 2 ms, and the accompanying dephasing is negligible. After returning to the trap-two laser, the temperature of the atoms is increased to 16  $\mu$ K. The DLS

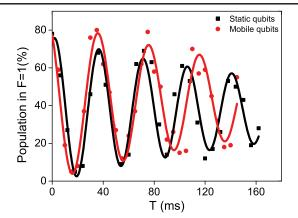


FIG. 5. Measured Ramsey signals for single static qubits (black squares) and single mobile qubits (red dots) at B = 3.115 G. Every point is an average over 100 experimental runs. The solid curves are fits to the damped sinusoidal function. The fitted values of coherence times  $\tau$  of static qubits and mobile qubits are 206  $\pm$  69 ms and 205  $\pm$  74 ms, respectively.

difference caused by the temperature change is about 1 Hz. Using Eq. (S2) [29], the calculated  $T_2^*$  in the magic trap-two laser drops to about 1.9 s because of the increase in the temperature. This causes mobile gubits to lose 10% of their coherence time, which is undetectable in the experiment, as verified by the data in Fig. 5. This is because with the magic trap method, fluctuations of other sources like heating of atoms and pointing instabilities of the trap laser beams have been greatly suppressed. The remaining dominant noise source is the magnetic noise, which is not changed during the transfer process. The data in Fig. 5 show that mobile qubits do not experience additional coherence loss in the transfer process, and the magic ODTs are indeed robust for the coherent transfer of mobile gubits. But, the frequencies of two curves (for static and mobile qubits) in Fig. 5 are different (25.3 and 28.8 Hz, respectively). This discrepancy is again attributed to the uncontrolled magnetic field drift, which can reach 5.4 mG (corresponding to the 3.8 Hz shift of the Ramsey fringe) in the two-day experiment.

In summary, we demonstrated a coherent transfer of a mobile qubit, a prerequisite step in realizing a large-scale neutral atom quantum information processing platform. This transfer was crucially aided by the magic trapping technique that mitigated the leading source of decoherence, the DLS for two-qubit states. To this end, we experimentally demonstrated the novel technique of magic-intensity trapping. This technique relies on the importance of the previously neglected ground state hyperpolarizability which makes the dependence of DLS on laser intensity parabolic; at the extrema of that dependence, the DLS is insensitive to spatial variations and fluctuations of the trapping laser intensity. The measured coherence time is limited by the residual magnetic noise. The coherence preservation of single mobile qubits has been demonstrated. Extending the operation to a large-scale register is straightforward. Our results pave the way for constructing scalable quantum-computing architectures with single atoms trapped in an array of ODTs. The quantum gate operation [30] and quantum speed limit exploration [31] may also be improved by using the magic trapping technique. Although this work has focused on quantum information processing applications, the demonstrated magic trapping technique is anticipated to benefit other studies with optically trapped atoms, e.g., controlled coherent collisions between <sup>85</sup>Rb and <sup>87</sup>Rb atoms [32].

This work was supported by the National Basic Research Program of China under Grants No. 2012CB922101 and No. 2016YFA0302800, the National Natural Science Foundation of China under Grants No. 11104320 and No. 11104321, the Strategic Priority Research Program of the Chinese Academy of Sciences under Grant No. XDB21010100, and funds from the U.S. National Science Foundation.

hexd@wipm.ac.cn

<sup>†</sup>mszhan@wipm.ac.cn

- [1] D. P. DiVincenzo, The physical implementation of quantum computation, Fortschr. Phys. 48, 771 (2000).
- [2] I. M. Georgescu, S. Ashhab, and F. Nori, Quantum simulation, Rev. Mod. Phys. 86, 153 (2014).
- [3] M. Saffman, T.G. Walker, and K. Mølmer, Quantum information with Rydberg atoms, Rev. Mod. Phys. 82, 2313 (2010).
- [4] C. Weitenberg, S. Kuhr, K. Mølmer, and J. F. Sherson, Quantum computation architecture using optical tweezers, Phys. Rev. A 84, 032322 (2011).
- [5] S. Yu, P. Xu, M. Liu, X. D. He, J. Wang, and M. S. Zhan, Qubit fidelity of a single atom transferred among the sites of a ring optical lattice, Phys. Rev. A 90, 062335 (2014).
- [6] J. Beugnon, C. Tuchendler, H. Marion, A. Gaetan, Y. Miroshnychenko, Y. R. P. Sortais, A. M. Lance, M. P. A. Jones, G. Messin, A. Browaeys, and P. Grangier, Twodimensional transport and transfer of a single atomic qubit in optical tweezers, Nat. Phys. 3, 696 (2007).
- [7] S. Kuhr, W. Alt, D. Schrader, I. Dotsenko, Y. Miroshnychenko, A. Rauschenbeutel, and D. Meschede, Analysis of dephasing mechanisms in a standing-wave dipole trap, Phys. Rev. A 72, 023406 (2005).
- [8] D. D. Yavuz, P. B. Kulatunga, E. Urban, T. A. Johnson, N. Proite, T. Henage, T. G. Walker, and M. Saffman, Fast Ground State Manipulation of Neutral Atoms in Microscopic Optical Traps, Phys. Rev. Lett. 96, 063001 (2006).
- [9] M. P. A. Jones, J. Beugnon, A. Gaëtan, J. Zhang, G. Messin, A. Browaeys, and P. Grangier, Fast quantum state control of a single trapped neutral atom, Phys. Rev. A 75, 040301 (2007).
- [10] S. Yu, P. Xu, X. D. He, M. Liu, J. Wang, and M. S. Zhan, Suppressing phase decoherence of a single atom qubit with Carr-Purcell-Meiboom-Gill sequence, Opt. Express 21, 32130 (2013).

- [11] P. Xu, X. D. He, J. Wang, and M. S. Zhan, Trapping a single atom in a blue detuned optical bottle beam trap, Opt. Lett. 35, 2164 (2010).
- [12] G. Li, S. Zhang, L. Isenhower, K. Maller, and M. Saffman, Crossed vortex bottle beam trap for single-atom qubits, Opt. Lett. **37**, 851 (2012).
- [13] A. Kaplan, A. M. Fredslund, and N. Davidson, Suppression of inhomogeneous broadening in rf spectroscopy of optically trapped atoms, Phys. Rev. A 66, 045401 (2002).
- [14] S. Chaudhury, G. A. Smith, K. Schulz, and P. S. Jessen, Continuous Nondemolition Measurement of the Cs Clock Transition Pseudospin, Phys. Rev. Lett. 96, 043001 (2006).
- [15] H. Katori, M. Takamoto, V.G. Pal'chikov, and V.D. Ovsiannikov, Ultrastable Optical Clock with Neutral Atoms in an Engineered Light Shift Trap, Phys. Rev. Lett. 91, 173005 (2003).
- [16] J. M. Choi and D. Cho, Elimination of inhomogeneous broadening for a ground-state hyperfine transition in an optical trap, J. Phys. Conf. Ser. 80, 012037 (2007).
- [17] V. V. Flambaum, V. A. Dzuba, and A. Derevianko, Magic Frequencies for Cesium Primary-Frequency Standard, Phys. Rev. Lett. **101**, 220801 (2008).
- [18] H. D. Kim, H. S. Han, and D. Cho, Magic Polarization for Optical Trapping of Atoms without Stark-Induced Dephasing, Phys. Rev. Lett. **111**, 243004 (2013).
- [19] N. Lundblad, M. Schlosser, and J. V. Porto, Experimental observation of magic-wavelength behavior of <sup>87</sup>Rb atoms in an optical lattice, Phys. Rev. A 81, 031611 (2010).
- [20] A. Derevianko, Theory of magic optical traps for Zeemaninsensitive clock transitions in alkali-metal atoms, Phys. Rev. A 81, 051606 (2010).
- [21] Y. O. Dudin, R. Zhao, T. A. B. Kennedy, and A. Kuzmich, Light storage in a magnetically dressed optical lattice, Phys. Rev. A 81, 041805 (2010).
- [22] Y. O. Dudin, A. G. Radnaev, R. Zhao, J. Z. Blumoff, T. A. B. Kennedy, and A. Kuzmich, Entanglement of Light-Shift Compensated Atomic Spin Waves with Telecom Light, Phys. Rev. Lett. **105**, 260502 (2010).
- [23] A. Derevianko, "Doubly Magic" Conditions in Magic-Wavelength Trapping of Ultracold Alkali-Metal Atoms, Phys. Rev. Lett. 105, 033002 (2010).
- [24] R. Chicireanu, K. D. Nelson, S. Olmschenk, N. Lundblad, A. Derevianko, and J. V. Porto, Differential Light-Shift Cancellation in a Magnetic-Field-Insensitive Transition of <sup>87</sup>Rb, Phys. Rev. Lett. **106**, 063002 (2011).
- [25] A. W. Carr and M. Saffman, Doubly magic trapping for Cs atom hyperfine clock transitions, arXiv:1406.3560.
- [26] N. Schlosser, G. Reymond, and P. Grangier, Collisional Blockade in Microscopic Optical Dipole Traps, Phys. Rev. Lett. 89, 023005 (2002).
- [27] F. Le Kien, P. Schneeweiss, and A. Rauschenbeutel, Dynamical polarizability of atoms in arbitrary light fields: General theory and application to cesium, Eur. Phys. J. D 67, 92 (2013).
- [28] C. Y. Shih and M. S. Chapman, Nondestructive light-shift measurements of single atoms in optical dipole traps, Phys. Rev. A 87, 063408 (2013).
- [29] See Supplemental Material at http://link.aps.org/ supplemental/10.1103/PhysRevLett.117.123201, which

includes Refs. [7,20,23,25], for a detailed description of the procedures to estimate  $\beta_i (i = 1, 2, 4)$  and  $T_2^*$ .

- [30] T. Xia, M. Lichtman, K. Maller, A. W. Carr, M. J. Piotrowicz, L. Isenhower, and M. Saffman, Randomized Benchmarking of Single-Qubit Gates in a 2D Array of Neutral-Atom Qubits, Phys. Rev. Lett. **114**, 100503 (2015).
- [31] J. J. W. H. Sørensen, M. K. Pedersen, M. Munch, P. Haikka, J. H. Jensen, T. Planke, M. P. Andreasen, M. Gajdacz,

K. Mølmer, A. Lieberoth, and J. F. Sherson, Exploring the quantum speed limit with computer games, Nature (London) **532**, 210 (2016).

[32] P. Xu, J. H. Yang, M. Liu, X. D. He, Y. Zeng, K. P. Wang, J. Wang, D. J. Papoular, G. V. Shlyapnikov, and M. S. Zhan, Interaction-induced decay of a heteronuclear two-atom system, Nat. Commun. 6, 7803 (2015).